Educational Effectiveness SurveyTM



9 Characteristics of High Performing Schools

Family Edition v4

Kamiak Elementary

Pullman Public Schools





The Center for Educational Effectiveness (CEE) is a service, consulting, and research organization dedicated to the mission of partnering with K-12 schools to improve student learning.

NOTICE

The Center for Educational Effectiveness, Inc. (CEE) makes substantial effort to ensure the accurate scoring, analysis, and reporting of the results of the Educational Effectiveness Survey. However, CEE makes no warranty of any kind with regard to this material, including, but not limited to, the implied warranties of merchantability and fitness for a particular purpose. CEE shall not be liable for errors contained herein or for incidental or consequential damages in connection with the furnishing, performance, or use of this material.

No part of these materials may be copied, reproduced, republished, posted, modified, edited, transmitted, distributed, or used to create derivative works in any form or by any means without the prior written consent of Center for Educational Effectiveness, Inc. These materials are copyright protected under U.S. and international copyright laws and treaties. Violation of these laws will lead to prosecution.

Trademark notice: Center for Educational EffectivenessTM and affiliated logo, Better Data. Better Decisions. Better Schools.TM and affiliated logo, Educational Effectiveness SurveyTM, EES-Leadership 360^{TM} are all trademarks of Center for Educational Effectiveness, Inc. All other trademarks cited here are the property of their respective owners.

Published by:

Center for Educational Effectiveness, Inc.

© 2003-2022 Center for Educational Effectiveness, Inc. All Rights Reserved.

Printed in the U.S.A.

Contact Information:

Phone: 425-283-0384 info@effectiveness.org www.effectiveness.org



Better Data. Better Decisions. Better Schools.

Introduction

Educational Effectiveness Survey, Family edition

While there is no single solution for all schools, research on effective schools identified common characteristics of high-performing schools known as the 9 Characteristics. Successful schools that are engaged in improvement activities focus on these characteristics of "organizational and educator capacity" to create and improve the system(s) that ultimately drive performance outcomes.

Note

The Characteristics, "Focused Professional Development" and "Curriculum, Instruction, and Assessment" are professional activities conducted amongst the adult school community and are rarely viewed by families. Thus questions regarding these Characteristics are not a part of the survey and does not appear in this report.

CEE's primary concern is that this report be useful and informative in stimulating conversation. If you require any additional assistance in using your report, please contact us at info@effectiveness.org.

Demographics Kamiak Elementary

Services

Highly Capable | 6 (54.5%)

Section 504 Plan | 4 (36.4%)

Special Education | 3 (27.3%)

EL (English Learner) | 2 (18.2%)

English at Home

Always | 27 (87.1%)

Sometimes | 2 (6.5%)

Most of the time | 2 (6.5%)

Ethnicity

White | 21 (72.4%)

Two or more races | 3 (10.3%)

Hispanic/Latino of any race | 2 (6.9%)

Black / African American | 2 (6.9%)

Asian | 1 (3.4%)

Communication

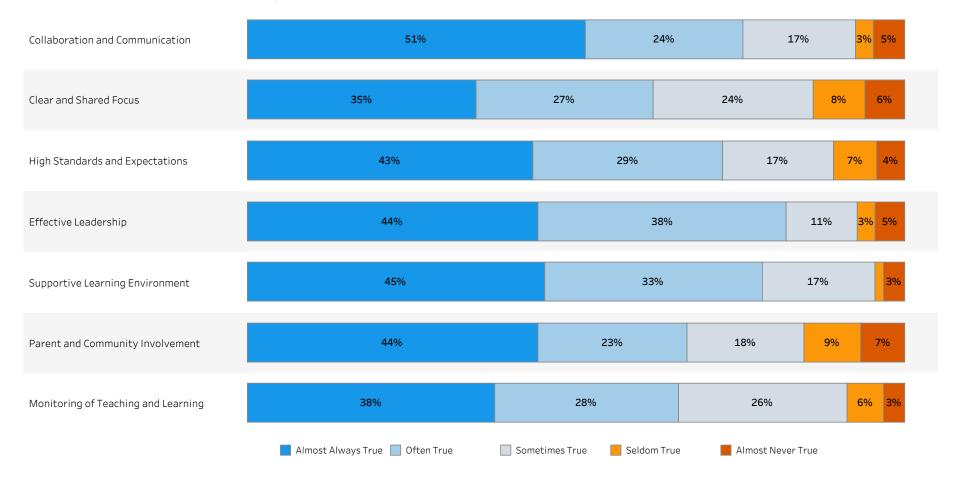
Emails | 27 (87.1%)

Phone Calls | 2 (6.5%)

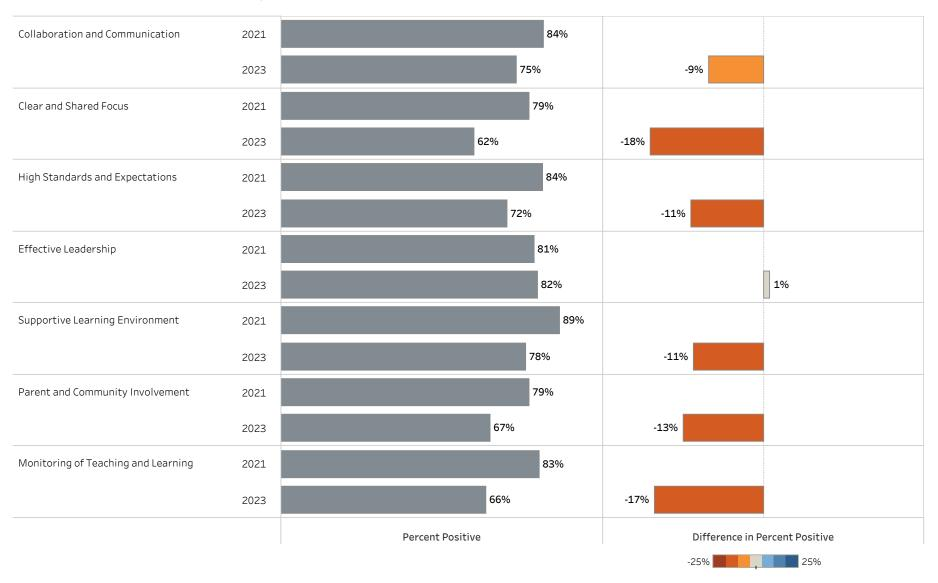
Instant Alerts/Text Messages | 2 (6.5%)

9 Characteristics Summary

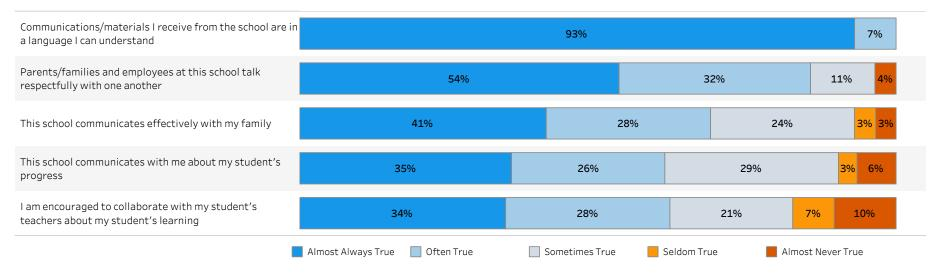
Kamiak Elementary



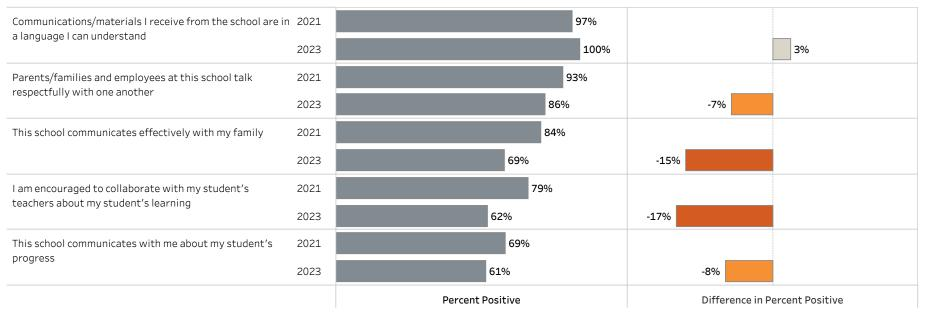
9 Characteristics Summary LONGITUDINAL



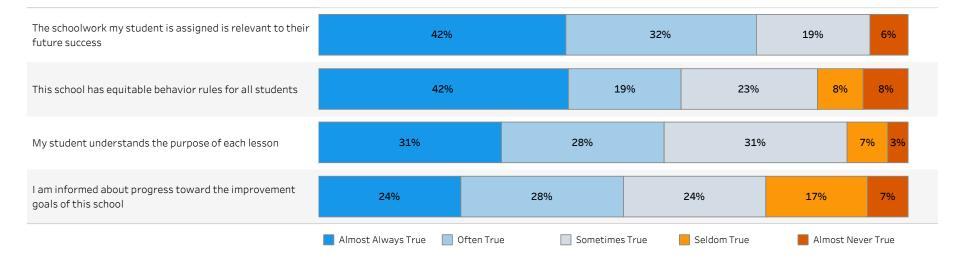
High Levels of Collaboration and Communication



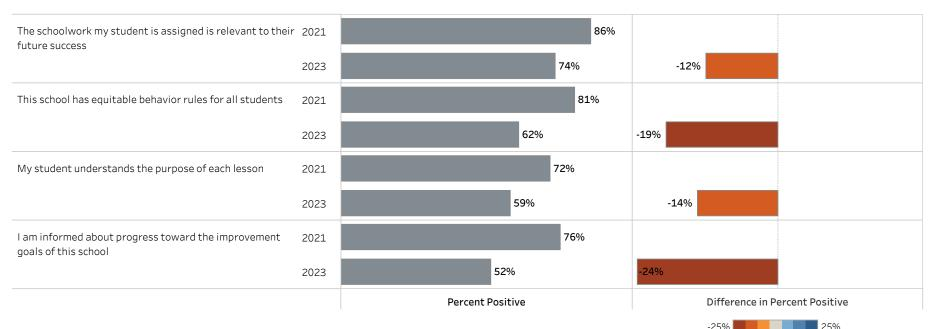
High Levels of Collaboration and Communication LONGITUDINAL

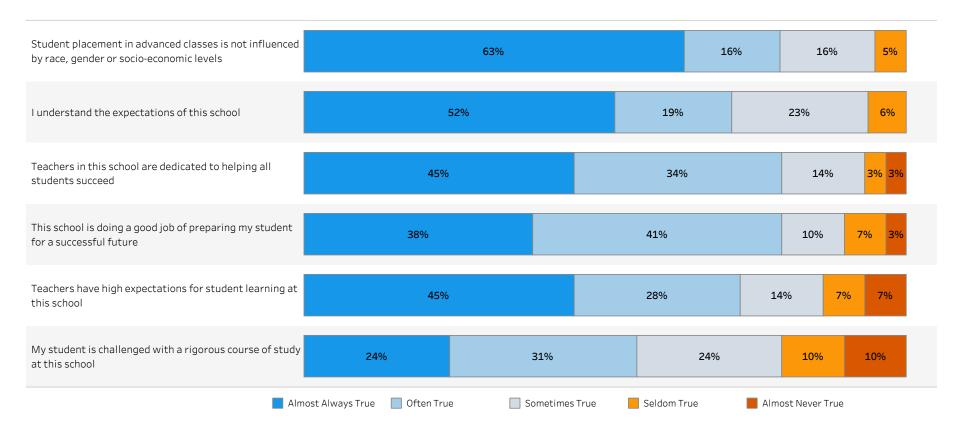


Clear and Shared Focus

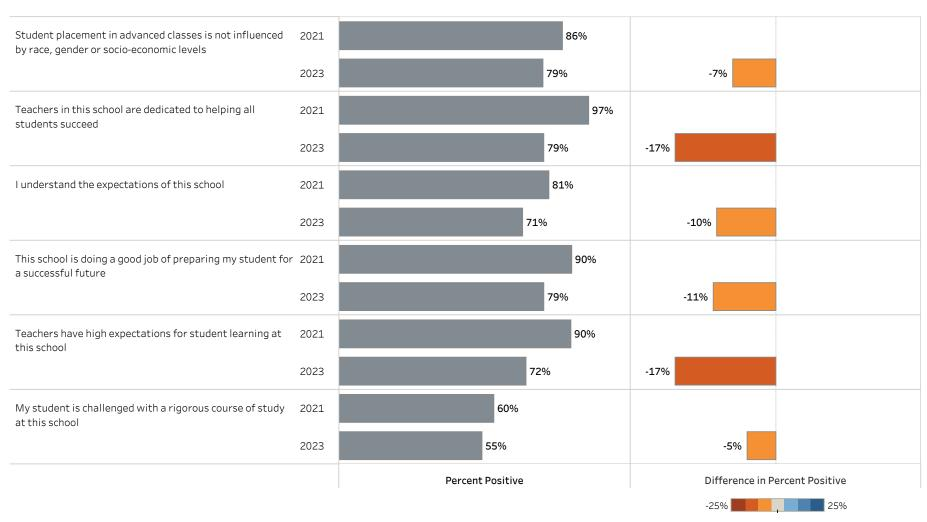


Clear and Shared Focus LONGITUDINAL

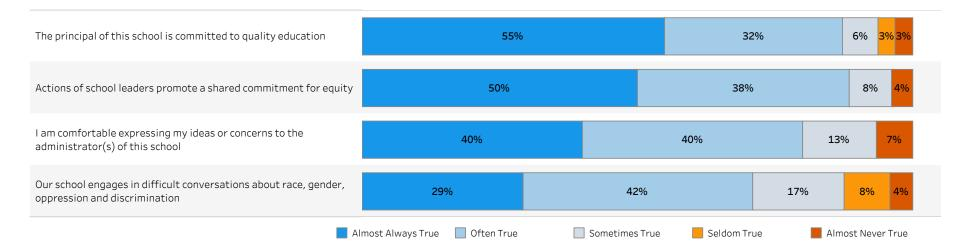




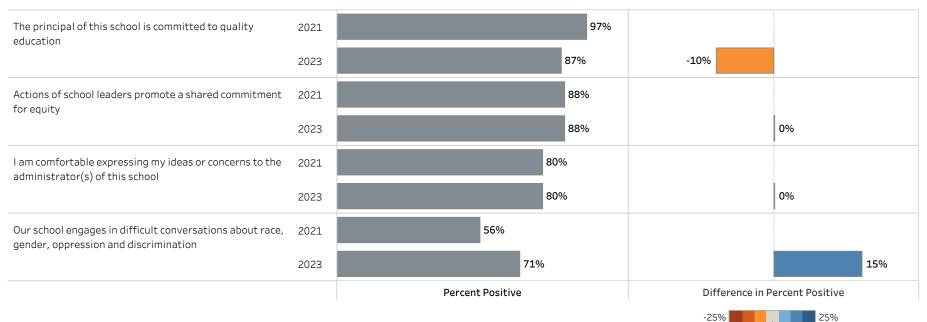
High Standards and Expectations LONGITUDINAL



Effective Leadership Kamiak Elementary

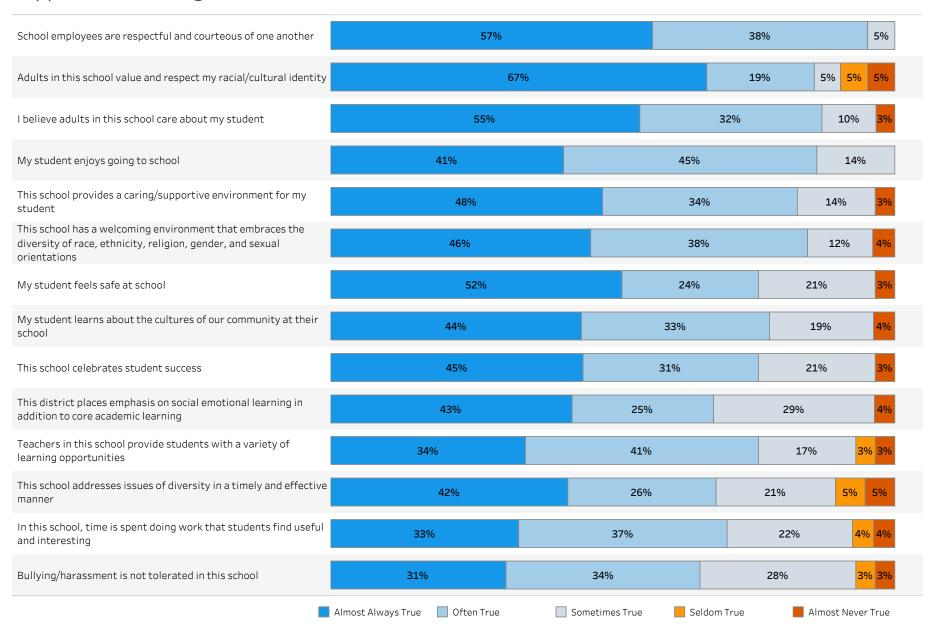


Effective Leadership LONGITUDINAL

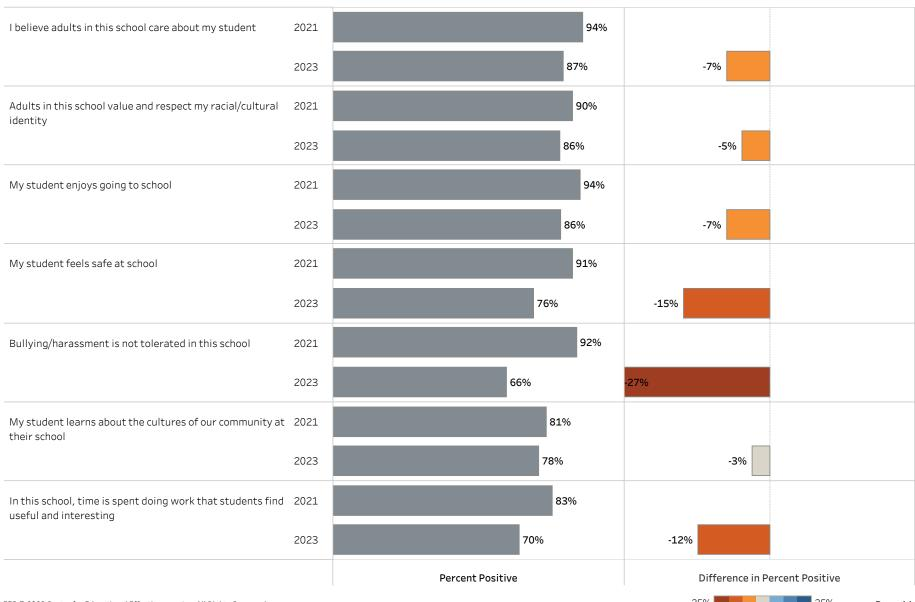


Supportive Learning Environment

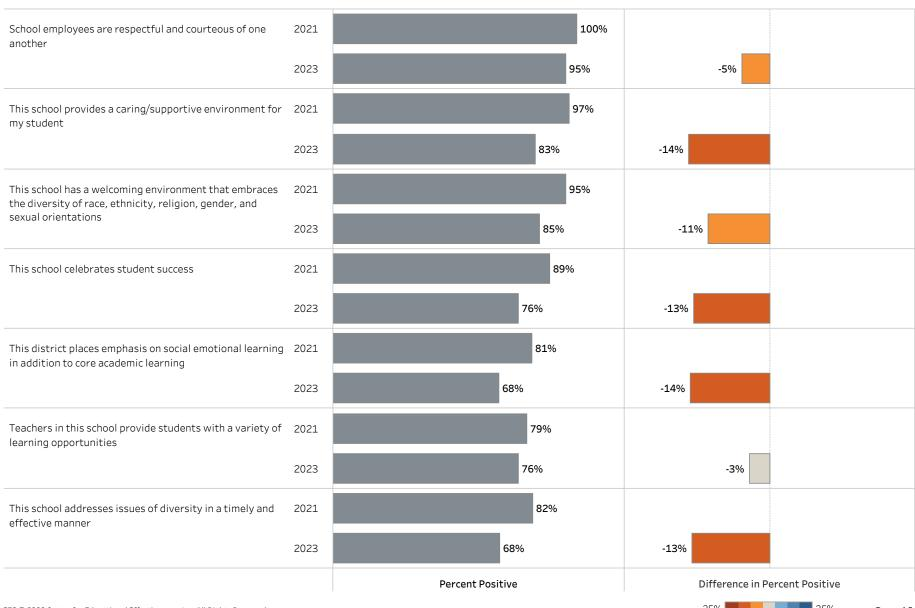
Kamiak Elementary

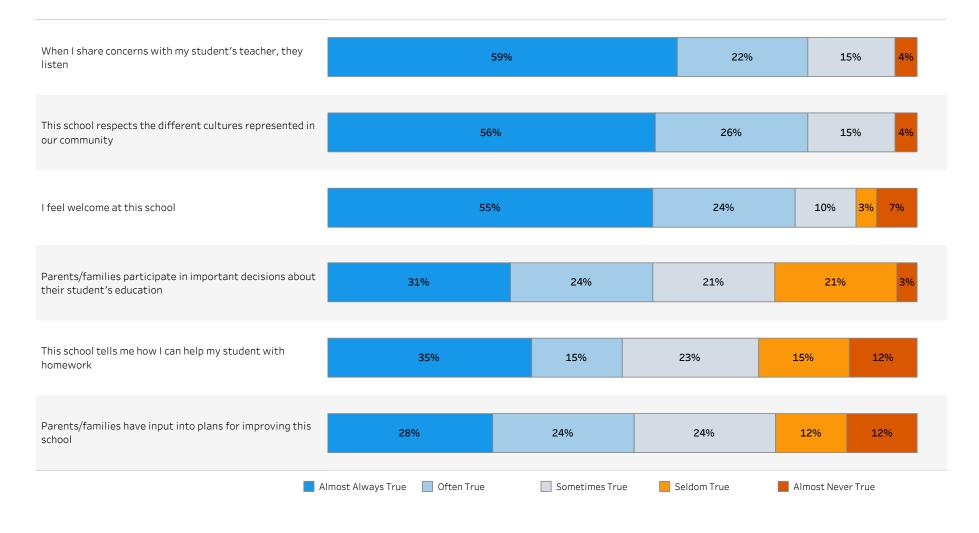


Supportive Learning Environment LONGITUDINAL 1 of 2

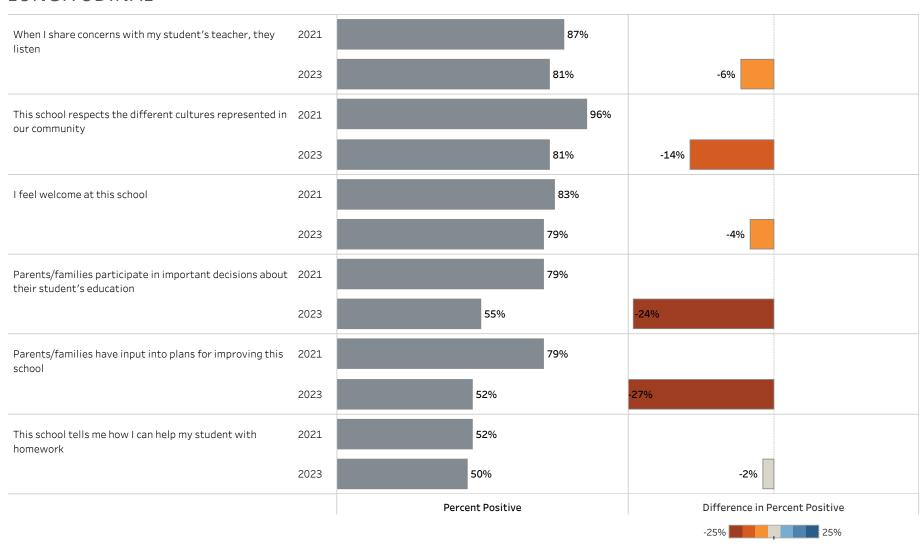


Supportive Learning Environment LONGITUDINAL 2 of 2



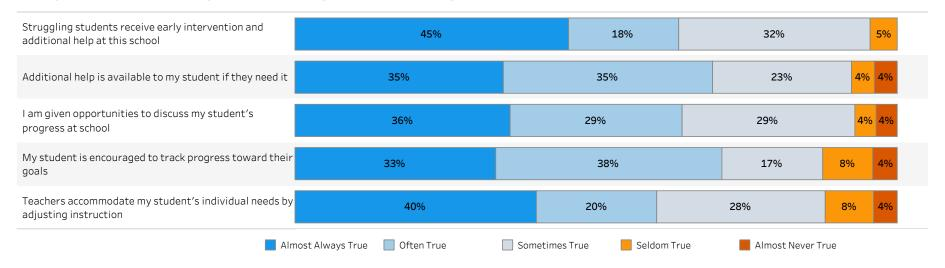


Parent and Community Involvement LONGITUDINAL

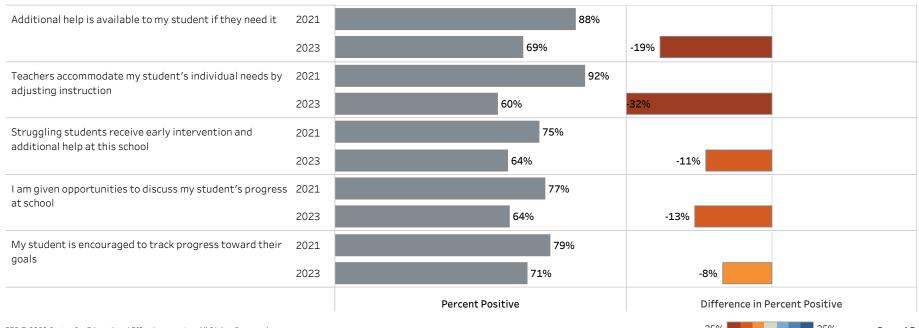


Frequent Monitoring of Teaching and Learning

Kamiak Elementary

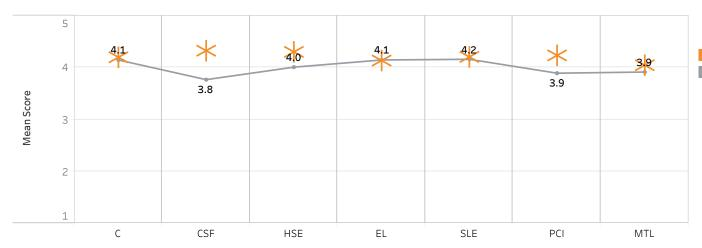


Frequent Monitoring of Teaching and Learning LONGITUDINAL



Comparison - Mean Scores

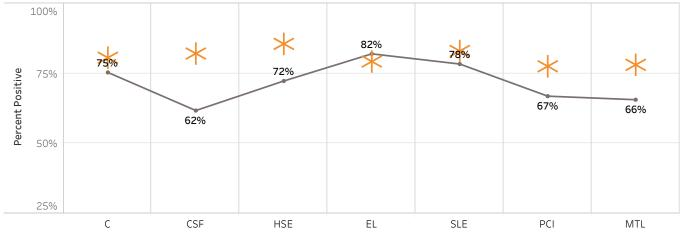
Kamiak Elementary



How does your school compare to:

Nationwide Sample
Your School or District

Comparison - Percent Positive



Characteristics

 ${f C}$ — Collaboration & Communication

CSF — Clear & Shared Focus

HSE — High Standards & Expectations

EL — Effective Leadership

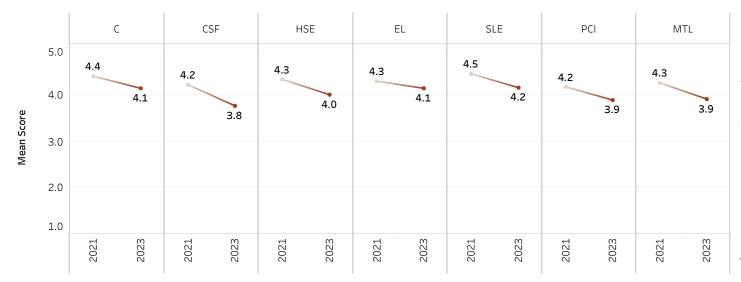
SLE — Supportive Learning Environment

PCI — Parent & Community Involvement

MTL — Monitoring of Teaching & Learning

Comparison - Mean Scores LONGITUDINAL

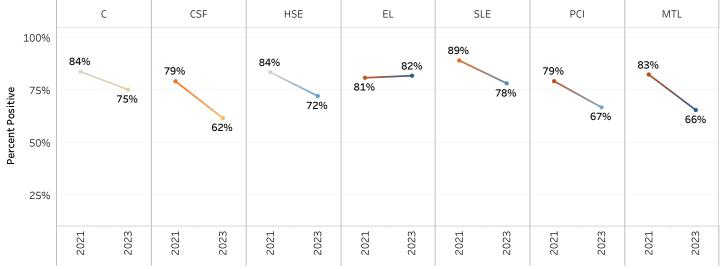
Kamiak Elementary



The color shading of the bar indicates the strength of improvement or the significance of the decline. Celebrate the blue, and investigate the darker orange and red.



Comparison - Percent Positive LONGITUDINAL



Characteristics

C — Collaboration & Communication

CSF — Clear & Shared Focus

HSE — High Standards &

Expectations

EL — Effective Leadership

SLE — Supportive Learning

Environment

PCI — Parent & Community

Involvement

MTL — Monitoring of Teaching &

Learning

